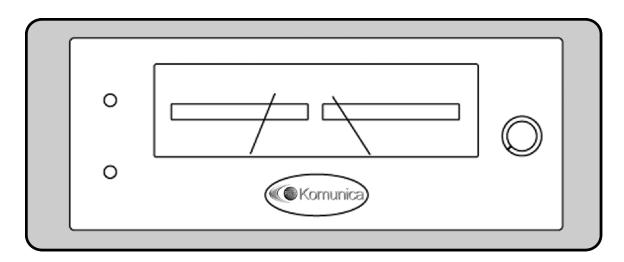


# **SWITCHING POWER SUPPLY** SERIES: AV-825-Z



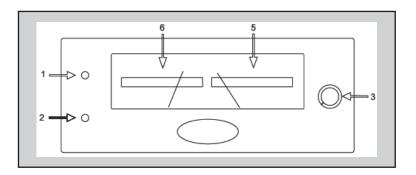
## Instruction

AV-825-Z Series is lightweight, high performance, high efficiency, durable, switching power supply and with highly visible back light, easy to read dual meters

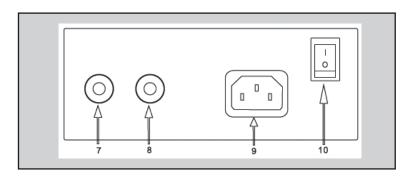
## **Specification**

Input Voltage	AC 90~125 or AC 200~240 inside selectable
Output Voltage	DC 0.0V~24V variable
Output Voltage Regulation	Less than 1%
Ripple	Less than 9mVp-p at rated load
Dimension	165 X 147 X 55 mm
Weight	1.1 Kg
Protection	
Short Protection	It will reduce the output voltage down to 0.1v Amps down to 0.4Amps and the warning led will light up. When short condition, remove it will automatic restart the power supply to normal condition.
OverLoad Protection	Same as above
Over Temperature Protection	AV-825-Z Series has two stage over temperature protection.
Output Current	
AV-825-Z	Max Dc24v 9A DC16V 17 A DC12V 18A DC5V 20A DC3V 21A

#### **Function Description**



- 1 Power Indicator: Light up when the unit turn ON.
- 2 Warning Indicator: Light up when output terminal short or Over Load, Over Voltage (preset 16Dcv), component OverHot.
- 3 Voltage Adjust Knob: Turn clockwise increase the Output Voltage, when at center position factory preset Dc 13.8v.
- **5** Amps Indicator Meter: Display the output current when connect any device.
- 6 Voltage Indicator Meter: Display the output voltage.



7 Output Terminal: Negative Polar of DC Output.

8 Output Terminal: Positive Polar of DC Output.

9 AC Input Socket: AC 90V~120V or AC 200v~240V.

10 Power Switch: Turn the unit ON or OFF.

#### Caution

- 1. This power supply is natively ground, always use the AC Outlet with ground terminal.
- 2. Before replacing a fuse make sure you have unplug the AC plug and never use unproperly fuse value.
- 3. Do not block the air convention slits to keep the efficient heat radiation.

### Voltage VS output Ampere **Ampere** 21 18 15 12 + AV-825Z 9 ► AV-815Z 6 3 U Voltage 2 10 12 18 20 22 16





